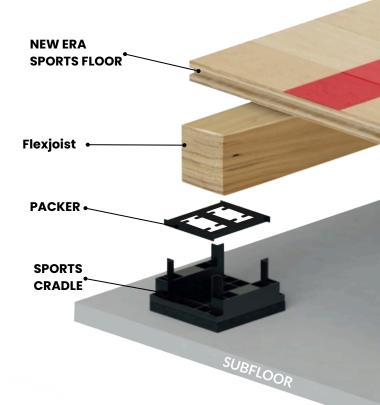


A NEW ERA IN SPORTS PERFORMANCE FLOORING

Gymflex Arena is the highest performance floor for large sports halls that require the best in area elastic standards. With a height range of 74-350mm achieved using the unique New Era sports cradles, it can overcome the most challenging of levels whilst meeting EN14904 Part A4 standard.

Perfect for new builds and sports floor replacement, it can also achieve excellent acoustic standards when using on upper levels. Can be supported with extra strength Flexjoists to enable to roll out of bleacher seating or additional support requirements, (Subject to job specific data).

ARENA



Catagory	Solid Floor	Layered Flooring		
Floor Height	74-350mm	73-350mm		
Performance	BSEN 14904 Part A4	BSEN 14904 Part A4		
Floor Type	Solid Beech	Layered Beech or Oak		
Flexjoist Centres	4llmm	440mm		
Floor Dimension	22 x 129 x 3700mm	21 x 215 x 2200mm		
Max floor size	Unlimited	Unlimited		
Substructure	New Era sport cradle & Flexjoists	New Era sport cradle & Flexjoists		
Weight Limit	350kg point & 500kg static Load (M2)	350kg point & 500kg static Load (M2)		
Sustainability	FSC	FSC		
Acoustic	25db Reduction	25db Reduction		



A NEW ERA IN SPORTS PERFORMANCE FLOORING

The Gymflex Arena pre-finished floor is available in a range of different colour options to help with the expression and creativity, which will enhance any Sports Hall or Arena, with a great contemporary decor, whilst delivering the performance required.

GYMFLEX ARENA FLOOR FINISH OPTIONS









NATURAL

FUMED

MIST

FUMED MIST

GYMFLEX ARENA LAYERED FLOOR FINISH OPTIONS

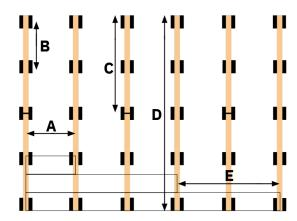




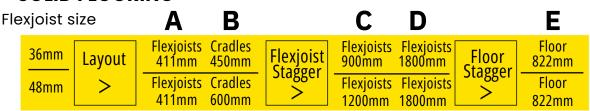
OAK

BEECH

GYMFLEX ARENA FLEXJOIST & CRADLE LAYOUT



SOLID FLOORING



LAYERED FLOORING

36mm	Layout	Flexjoists 440mm	Cradles 450mm	Flexjoist Stagger		Flexjoists 1800mm	Floor	Floor 440mm
48mm	>	Flexjoists 440mm	Cradles 600mm	> Stagger	Flexjoists 1200mm	Flexjoists 1800mm	Stagger >	Floor 440mm